# I. K-WAVES IN GLOBAL PERSPECTIVE

# 1 Kondratieff Waves in the World System Perspective

Andrey V. Korotayev and Leonid E. Grinin

## **Abstract**

The analysis of long economic cycles allows us to understand long-term world-system dynamics, to develop forecasts, to explain crises of the past, as well as the current global economic crisis. The article offers an historical sketch of research on K-waves; it analyzes the nature of Kondratieff waves that are considered as a special form of cyclical dynamics that emerged in the industrial period of the World System history. It offers a historical and theoretical analysis of K-wave dynamics in the World System framework; in particular, it studies the influence of the long wave dynamics on the changes of the world GDP growth rates during the last two centuries. Special attention is paid to the interaction between Kondratieff waves and Juglar cycles. The article is based on substantial statistical data, it extensively employs quantitative analysis, contains numerous tables and diagrams. On the basis of the proposed analysis it offers some forecasts of the world economic development in the next two decades.

The article concludes with a section that presents a hypothesis that the change of K-wave upswing and downswing phases correlates significantly with the phases of fluctuations in the relationships between the World System Core and Periphery, as well as with the World System Core changes.

**Keywords:** cyclical dynamics, Juglar cycles, Kondratieff waves, K-waves, World System, long waves, phases of long waves, world economic, Nikolay Kondratieff, world GDP, technological innovation, core and periphery, leading sector, technological system, technological style.

Qualitative movement toward new unknown forms and levels cannot proceed infinitely, linearly and unhindered. There are always certain limitations; such movement is accompanied by the emergence of disproportions, growth of competition for resources, and so on. On the other hand, continuous human effort to overcome environmental resistance to such movement has created conditions for the continuous emergence of more and more complex and effective struc-

Kondratieff Waves: Dimensions and Prospects 2012 23-64

tures at the level of both individual societies and the World System as a whole. However, relatively short periods of fast development gave place to periods of stagnation, crisis, and sometimes even collapse. This was one of the main causes that led to the formation of cyclical components of social macrodynamics that in pre-industrial epoch could include cycles with many different periods, including secular and even millennial ones (*e.g.*, Korotayev, Malkov, and Khaltourina 2006; Korotayev and Khaltourina 2006; Turchin 2003, 2005a, 2005b; Nefedov 2004; Turchin and Nefedov 2009; Turchin and Korotayev 2006; Korotayev *et al.* 2010; Grinin and Korotayev 2012).

In the industrial period we see the emergence of new cyclical components including Juglar cycles<sup>1</sup> with a characteristic period between 7 and 11 years that manifest themselves in energetic booms and crises that suddenly engulf social systems. Note that those cycles are intrinsic components of the developmental dynamics of such societies. However, they are not the only cycles that are characteristic for the industrial and postindustrial systems, whereas one of the most interesting aspects of their cyclical dynamics is represented by cycles with a characteristic period of 40 to 60 years known as Kondratieff waves (or just K-waves).

The analysis of long economic cycles allows analysts to comprehend the long-term dynamics of the World System development, and helps to develop forecasts; it also facilitates our understanding of the crises of the past, as well as the current global economic crisis. In the present article we will analyze the emergence of K-waves in the World System economic dynamics in the 19<sup>th</sup> century and the changes that can be traced as K-wave patterns in the 20<sup>th</sup> century, but especially after the Second World War. We will also analyze the peculiarities of the study of K-waves within the World System scale and will demonstrate that an adequate understanding of the nature of the modern K-wave dynamics can only be achieved if this phenomenon is studied precisely within this framework.

# **Long Waves in the World Economic Dynamics**

A Russian economist writing in the 1920s, Nikolay Kondratieff observed that the historical record of some economic indicators then available to him appeared to indicate a cyclic regularity of phases of gradual increases in values of respective indicators followed by phases of decline (Kondratieff 1922: ch. 5; 1925, 1926, 1935, 2002); the period of these apparent oscillations seemed to him to be around 50 years. This pattern was found by him with respect to such indicators as prices, interest rates, foreign trade, coal and pig iron production (as well as some other production indicators) for some major Western econo-

\_

<sup>&</sup>lt;sup>1</sup> In addition to short-term Kitchin cycles and medium-term Kuznets swings (see, *e.g.*, Kitchin 1923; Kuznets 1930, 1958; Abramovitz 1961; Korotayev and Tsirel 2010c).

mies (first of all England, France, and the United States), whereas the long waves in pig iron and coal production were claimed to be detected since the 1870s for the world level as well (note that as regards the production indices during decline/downswing phases we are dealing with the slowdown of production growth rather than with actual production declines that rarely last longer than 1–2 years, whereas during the upswing phase we are dealing with a general acceleration of the production growth rates in comparison with the preceding downswing/slowdown period [see, e.g., Modelski 2001, 2006 who prefers quite logically to designate 'decline/downswing' phases as 'phases of take-off', whereas the upswing phases are denoted by him as 'high growth phases']).

Among important Kondratieff predecessors one should mention J. van Gelderen (1913), M. A. Bunyatyan (1915), and S. de Wolff (1924). One can also mention William Henry Beveridge (better known, perhaps, as Lord Beveridge, the author of the so-called Beveridge Report on Social Insurance and Allied Services of 1942 that served after the Second World War as the basis for the British Welfare State, especially the National Health Service), who discovered a number of cycles in the long-term dynamics of wheat prices, whereas one of those cycles turned to have an average periodicity of 54 years (Beveridge 1921, 1922). Note that the results of none of the above mentioned scientists were known to Kondratieff at the time of his discovery of long waves (see, *e.g.*, Kondratieff 1935: 115, note 1).

Kondratieff himself identified the following long waves and their phases (see Table 1).

Dates of the Long wave Long wave phase Dates of the beginning number end One 'The end of the 1780s or 1810-1817 A: upswing beginning of the 1790s' B: downswing 1810-1817 1844-1851 Two 1844-1851 1870-1875 A: upswing B: downswing 1870-1875 1890-1896 1914-1920 Three A: upswing 1890-1896 1914-1920 B: downswing

Table 1. Long waves and their phases identified by Kondratieff

The subsequent students of Kondratieff cycles identified additionally the following long-waves in the post-World War 1 period (see Table 2).

Long wave number	Long wave phase	Dates of the beginning	Dates of the end
Three	A: upswing	1890–1896	1914-1920
	B: downswing	From 1914 to 1928/29	1939-1950
Four	A: upswing	1939–1950	1968-1977
	B: downswing	1968-1974	1984–1991
Five	A: upswing	1984–1991	2008-2010?
	B: downswing	2008–2010?	?

Table 2. 'Post-Kondratieff' long waves and their phases

Sources: Mandel 1980; Dickson 1983; Van Duijn 1983: 155; Wallerstein 1984; Goldstein 1988: 67; Modelski and Thompson 1996; Bobrovnikov 2004: 47; Pantin and Lapkin 2006: 283–285, 315; Ayres 2006; Linstone 2006: fig. 1; Tausch 2006b: 101–104; Thompson 2007: table 5; Jourdon 2008: 1040–1043. The last date is suggested by the authors of the present paper. It was also suggested earlier by Lynch 2004; see also Akaev 2009; Akaev and Sadovnichy 2010; Akaev et al. 2011.

A considerable number of explanations for the observed Kondratieff wave (or just K-wave [Modelski, Thompson 1996; Modelski 2001]) patterns have been proposed. As at the initial stage of K-wave research the respective pattern was detected in the most secure way with respect to price indices (see below). Most explanations proposed during this period were monetary, or monetary-related. For example, K-waves were connected with the inflation shocks caused by major wars (e.g., Åkerman 1932; Bernstein 1940; Silberling 1943, etc.). In recent decades such explanations went out of fashion, as the K-wave pattern stopped being traced in the price indices after the Second World War (e.g., Goldstein 1988: 75; Bobrovnikov 2004: 54).

Kondratieff himself accounted for the K-wave dynamics first of all on the basis of capital investment dynamics (see Kondratieff 1928, 1984, 2002: 387–397). This line was further developed by Jay W. Forrester and his colleagues (see, *e.g.*, Forrester 1978, 1981, 1985; Senge 1982 *etc.*), as well as by A. van der Zwan (1980), Hans Glisman, Horst Rodemer, and Frank Wolter (1983) *etc.* 

However, in the recent decades the most popular explanation of K-wave dynamics was the one connecting them with the waves of technological innovations.

Kondratieff himself noticed that 'during the recession of the long waves an especially large number of important discoveries and inventions in the technique of production and communication are made, which, however, are usually applied on a large scale only at the beginning of the next long upswing' (Kondratieff 1935: 111, see also, *e.g.*, *Idem* 2002: 370–374).

This direction of reasoning was used by Schumpeter (1939) to develop a rather influential 'cluster-of-innovation' version of K-waves' theory, according to which Kondratieff cycles were predicted primarily on discontinuous rates of innovation (for more recent developments of the Schumpeterian version of K-wave theory see, *e.g.*, Mensch 1979; Dickson 1983; Freeman 1987; Berry

1991; Tylecote 1992; Glazyev 1993; Maevski 1997; Modelski and Thompson 1996; Modelski 2001, 2006; Devezas and Modelski 2003; Yakovets 2001; Ayres 2006; Dator 2006; Hirooka 2006; Papenhausen 2008; Perez 2011; for the most recent presentation of empirical evidence in support of Schumpeter's cluster-of-innovation hypothesis see Kleinknecht and van der Panne 2006). Within this approach every Kondratieff wave is associated with a certain leading sector (or leading sectors), technological system or technological style. For example, the third Kondratieff wave is sometimes characterized as 'the age of steel, electricity, and heavy engineering. The fourth wave takes in the age of oil, the automobile and mass production. Finally, the current fifth wave is described as the age of information and telecommunications' (Papenhausen 2008: 789); whereas the forthcoming sixth wave is sometimes supposed to be connected first of all with nano- and biotechnologies (e.g., Lynch 2004; Dator 2006).

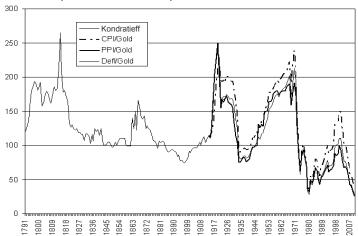
There were also a number of attempts to combine capital investment and innovation theories of K-waves (*e.g.*, Rostow 1975, 1978; van Duijn 1979, 1981, 1983; Akaev 2010 *etc.*). Of special interest is Devezas – Corredine model based on biological determinants (generations and learning rate) and information theory that explains (for the first time) the characteristic period (50–60 years) of Kondratieff cycles (Devezas and Corredine 2001, 2002; see also Devezas, Linstone, and Santos 2005).

Many social scientists consider Kondratieff waves as a very important component of the modern world-system dynamics. As has been phrased by one of the most important K-wave students,

long waves of economic growth possess a very strong claim to major significance in the social processes of the world system... Long waves of technological change, roughly 40–60 years in duration, help shape many important processes... They have become increasingly influential over the past thousand years. K-waves have become especially critical to an understanding of economic growth, wars, and systemic leadership... But they also appear to be important to other processes such as domestic political change, culture, and generational change. This list may not exhaust the significance of Kondratieff waves but it should help establish an argument for the importance of long waves to the world's set of social processes (Thompson 2007).

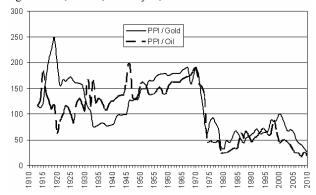
Against this background it appears rather significant that evidence of the very presence of the Kondratieff waves in the world dynamics remains rather controversial. The presence of K-waves in price dynamics (at least till the Second World War) has found very wide empirical support (see, *e.g.*, Gordon 1978: 24; van Ewijk 1981; Cleary and Hobbs 1983 *etc.*). However, as has been mentioned above, the K-wave pattern stopped being traced in the price indices after the Second World War (*e.g.*, Goldstein 1988: 75; Bobrovnikov 2004: 54).

On the other hand, as has already been demonstrated (Scheglov 2009; Grinin, Korotayev, and Tsirel 2011: 75–77), when inflation is taken into account and the price indices are expressed in grams of gold rather than in dollars, those indices continue to correspond to the K-wave pattern (see Fig. 1). Starting from the early 1970s, energy resources (and, first of all, oil) served as a sort of 'reserve currency' comparable with gold, and the Kondratieff waves started to be traced in the price index dynamics when expressed in oil equivalent (see Fig. 2).



**Fig. 1.** The USA producer price index used by Kondratieff and extended up to 2010 in the gold equivalent (100 = 1900–10 level)

Sources: Scheglov 2009; Grinin, Korotayev, and Tsirel 2011: 76.



**Fig. 2.** The USA producer price index in gold and oil equivalent (100 = 1900–10 level)

Sources: BP 2010; Scheglov 2009; Grinin, Korotayev, and Tsirel 2011: 77.

Regarding long waves in production dynamics we will restrict ourselves to analyzing evidence for the presence of K-waves in the world production indices. As Kondratieff waves tend to be considered an important component of the world-system social and economic dynamics, one would expect to detect them with respect to the major world macroeconomic indicators; first of all with respect to the world GDP dynamics (Chase-Dunn and Grimes 1995: 405–411). However, till now attempts to detect them in the world GDP (or similar indicators') dynamics record have brought controversial results.

Kondratieff himself claimed to have detected long waves in the dynamics of world production of coal and pig iron (e.g., Kondratieff 1935: 109–110). However, his evidence of the presence of long waves in these series (as well as in all the production dynamics series on national levels) was criticized most sharply:

Foremost among the methodological criticisms have been those directed against Kondratieff's use of trend curves. Kondratieff's method is first to fit a long-term trend to a series and then to use moving averages to bring out long waves in the residuals (the fluctuations around the trend curve).

But 'when he eliminated the trend, Kondratieff failed to formulate clearly what the trend stands for' (Garvy 1943: 209). The equations Kondratieff uses for these long-term trend curves... include rather elaborate (often cubic) functions.<sup>2</sup> This casts doubt on the theoretical meaning and parsimony of the resulting long waves, which cannot be seen as simple variations in production growth rates (Goldstein 1988: 82; see also, *e.g.*, Barr 1979: 704; Eklund 1980: 398–399, *etc.*).

However, quite a few scientists presented later new evidence supporting the presence of long waves in the dynamics of the world economic indicators. For example, Mandel (1975: 141; 1980: 3) demonstrated that, in full accordance with Kondratieff's theory, between 1820 and 1967 during Phases A of K-cycles the annual compound growth rates in world trade were on average significantly higher than in adjacent Phases B. Similar results were arrived at by David M. Gordon (1978: 24) with respect to world *per capita* production for 1865–1938 based on world production data from Dupriez (1947, 2: 567), world industrial dynamics (for 1830–1980) taken from Thomas Kuczynski (1982: 28), and average growth rates of the world economy (Kuczynski 1978: 86) for 1850–1977; similar results were obtained by Joshua Goldstein (1988: 211–217).

Of special interest are the works by Marchetti and his co-workers at the International Institute for Advanced System Analysis who have shown extensively the evidence of K-waves using physical indicators, as for instance energy consumption, transportation systems dynamics, *etc.* (Marchetti 1980, 1986,

-

<sup>&</sup>lt;sup>2</sup> For example, for the trend of English lead production the function used by Kondratieff looks as follows:  $y = 10^{\circ}(0.0278 - 0.0166x - 0.00012x^{\circ}2)$ .

1988 etc.). Arno Tausch claims to have detected K-waves in the world industrial production growth rates dynamics using polynomial regression methods (Tausch 2006a: 167-190). However, empirical tests produced by a few other scholars failed to support the hypothesis of the K-waves' presence in the world production dynamics (see, e.g., van der Zwan 1980: 192–197; Chase-Dunn, Grimes 1995: 407–409, reporting the results of Peter Grimes' research).

There were a few attempts to apply spectral analysis in order to detect the presence of K-waves in the world production dynamics. Thomas Kuczynski (1978) applied spectral analysis in order to detect K-waves in world agricultural production, total exports, inventions, innovations, industrial production, and total production for the period between 1850 and 1976. Though Kuczynski suggests that his results 'seem to corroborate' the K-wave hypothesis, he himself does not find this support decisive and admits that 'we cannot exclude the possibility that the 60-year-cycle... is a random cycle' (1978: 81–82); note that Kuczynski did not make any formal test of statistic significance of the K-waves tentatively identified by his spectral analysis. K-waves were also claimed to have been found with spectral analysis by Rainer Metz (1992) both in GDP production series on eight European countries (for the 1850–1979 period) and in the world production index developed by Hans Bieshaar and Alfred Kleinknecht (1984) for 1780-1979; however, later he denounced those findings (Metz 1998, 2006).

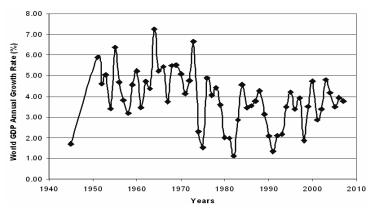
A few scientists using spectral analysis have failed to detect K-waves in production series on national levels of quite a few countries (e.g., van Ewijk 1982; Metz 1998, 2006; Diebolt and Doliger 2006).

Against this background we (together with Sergey Tsirel) have found it appropriate to check the presence of K-waves in the world GDP dynamics using the most recent datasets on this variable dynamics covering the period between 1870 and 2007 (Maddison 1995, 2001, 2003, 2009; World Bank 2012) and applying an upgraded methodology for the estimation of statistical significance of detected waves (see, e.g., Korotayev and Tsirel 2010a, 2010b, 2010c; Grinin, Korotayev, and Tsirel 2011); it is worth stressing that our analysis made it possible for the first time to estimate statistical significance of the Kondratieff waves in the world GDP dynamics, as will be demonstrated in the following sections.

# Kondratieff Waves in the Post-World War II GDP Data

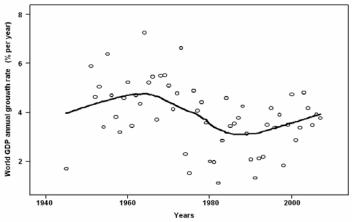
Note that the Kondratieff-wave component can be seen quite clearly in the post-World War II dynamics of the world GDP growth rates even directly, without the application of any special statistical techniques (see Fig. 3):<sup>3</sup>

<sup>&</sup>lt;sup>3</sup> Note that for recent decades K-waves (as well as Juglar cycles) are also quite visible in the world dynamics of such important macroeconomic variables as the world gross fixed capital formation



**Fig. 3.** Dynamics of the Annual World GDP Growth Rates (%), 1945–2007; 1945 point corresponds to the average annual growth rate in the 1940s. Initial series: Maddison/World Bank empirical estimates

However, the Kondratieff wave component becomes especially visible if a LOWESS (= LOcally WEighted Scatterplot Smoothing) line is fitted (see Fig. 4).



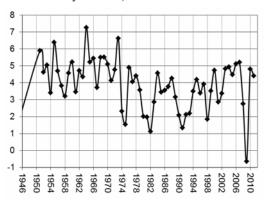
**Fig. 4.** Maddison/World Bank empirical estimates with fitted LOWESS line. Kernel: Triweight. % of points to fit: 50

(as % of GDP) and the investment effectiveness (it indicates how many dollars of the world GDP growth is achieved with one dollar investments) – see Appendix, Figs S1 and S2. The dynamics of both variables are connected to the world GDP dynamics. Actually, the world GDP dynamics is determined to a considerable extent by the dynamics of those two variables.

As can be seen, Figs 3–4 indicate:

- 1. that the Kondratieff-wave pattern can be detected up to the present in a surprisingly intact form (though, possibly, with a certain shortening of its period, suggested by a few authors [see, *e.g.*, van der Zwan 1980; Bobrovnikov 2004; Tausch 2006a; Pantin and Lapkin 2006]);
- 2. that the present world financial-economic crisis might really mark the beginning of a new Kondratieff Phase B (downswing). Indeed, consider the post-World War II dynamics of the world GDP growth rates taking into account the last two years, 2008 and 2009 (using the World Bank forecast figure for the present year, 2012) (see Fig. 5).

As we see, according to its magnitude the current financial-economic crisis does not appear to resemble a usual crisis marking the end of a Juglar cycle amidst an upswing (or even downswing) phase of a Kondratieff cycle (which one would expect with the second interpretation). Instead it resembles particularly deep crises (similar to the ones of 1973–1974, 1929–1933, mid-1870s or mid-1820s) that are found just at the border of Phases A and B of the K-waves (see, *e.g.*, Grinin and Korotayev 2010).



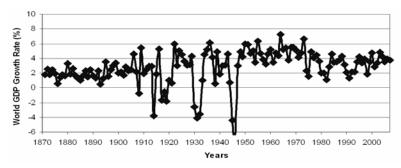
**Fig. 5.** Dynamics of the Annual World GDP Growth Rates (%), 1945–2011

Sources: World Bank 2011: NY.GDP.MKTP.PP.KD; Maddison 2010; Conference Board 2011.

# Kondratieff Waves in the Pre-1945/50 World GDP Data

As can be seen in Fig. 6, for the 1870–1945/50 period the K-wave pattern is not as easily visible as after 1945/50. The turbulent 2<sup>nd</sup>, 3<sup>rd</sup> and 4<sup>th</sup> decades of the 20<sup>th</sup> century are characterized by enormous magnitude of fluctuations of the world GDP growth rates (not observed either in previous or subsequent periods). The lowest (for 1871–2007) figures of the world GDP annual rates of change are observed just in these decades (during the Great Depression, World Wars I

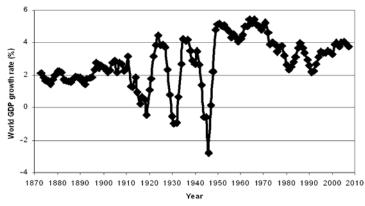
and II as well as immediately after the end of those wars). On the other hand, during the mid-20s and mid-30s booms the world GDP annual growth rates achieved historical maximums (they were only exceeded during the K-wave 4, Phase A, in the 1950s and 1960s, and were generally higher than during both the pre-World War I and recent [1990s and 2000s] upswings). This, of course, complicates the detection of the long-wave pattern during those decades.



**Fig. 6.** Dynamics of the World GDP Annual Growth Rates (%), 1871–2007

Source: Korotayev and Tsirel 2010c: 6.

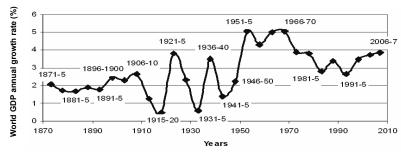
Actually, this pattern is somehow better visible in the diagrams for 5-year moving average, and, especially, for simple 5-year averages (see Figs 7 and 8):



**Fig. 7.** Dynamics of the World GDP annual growth rates (%), moving 5-year averages, 1871–2007

Sources: World Bank 2012; Maddison 2009.

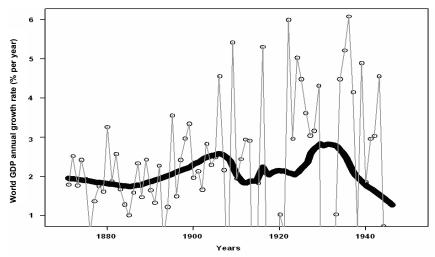
*Note:* 1873 point corresponds to the average annual growth rate in 1871–1875, 1874 to 1872–1876, 1875 to 1873–1877... 2005 to 2003–2007; 2006 and 2007 points correspond to the annual growth rates in years 2006 and 2007 respectively.



**Fig. 8.** Dynamics of the World GDP annual growth rates (%), 5-year averages, 1871–2007

Sources: World Bank 2012; Maddison 2009.

The application of the LOWESS technique reveals a certain K-wave pattern in the pre-1950 series (see Fig. 9):



**Fig. 9.** World GDP annual growth rate dynamics (1870–1946): Maddison empirical estimates with fitted LOWESS line

*Note:* Maddison-based empirical estimates with fitted LOWESS line. Kernel: Triweight. % of points to fit: 40.

In fact, the LOWESS technique reveals quite clearly the K-wave pattern prior to World War I (in the period corresponding to Phase B of the 2<sup>nd</sup> Kondratieff wave and major part of Phase A of the 3<sup>rd</sup> wave) (see Fig. 10).

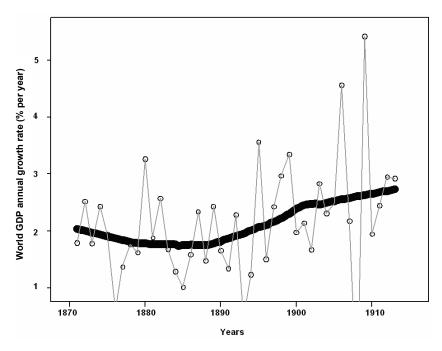


Fig. 10. World GDP annual growth rate dynamics: Maddison-based empirical estimates with fitted LOWESS line. Phase B (Downswing) of the 2<sup>nd</sup> Kondratieff Wave and Phase A (Upswing) of the 3<sup>rd</sup> Wave, 1871–1913

*Note:* Maddison-based empirical estimates with fitted LOWESS line. Kernel: Triweight. % of points to fit: 50.

However, the 3<sup>rd</sup> K-wave (apparently strongly deformed by World War I) looks much less neat (see Fig. 11).

The main problem is presented by Phase B of the 3<sup>rd</sup> Kondratieff cycle – as the timing of its start remains unclear (1914, or mid-1920s?). Our analysis does not make it possible to choose finally between two options – either K3 Phase B started in 1914 and was interrupted by the mid-1920s boom; or K3 Phase A continued till the mid-1920s having been interrupted by the WWI bust.

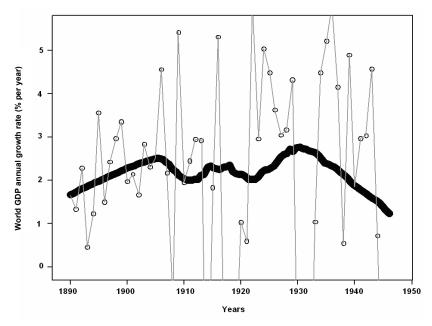
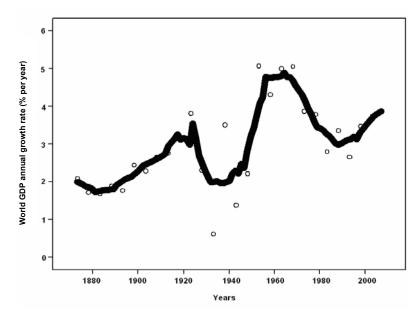


Fig. 11. World GDP annual growth rate dynamics: Maddison-based empirical estimates with fitted LOWESS line. The 3<sup>rd</sup> Kondratieff Wave

 $\it Note:$  Maddison-based empirical estimates with fitted LOWESS line. Kernel: Triweight. % of points to fit: 60.

However, the LOWESS technique produces an especially neat K-wave pattern with the second assumption – that is we get it when we omit the WWI influence (see Fig. 12).



**Fig. 12.** World GDP annual growth rate dynamics, **5-year averages**: Maddison-based empirical estimates with fitted LOWESS line. **1870–2007, omitting World War I influence** 

 $\it Note$ : Maddison-based empirical estimates with fitted LOWESS line. Kernel: Triweight. % of points to fit: 20.

This figure reveals rather distinctly double peaks of the upswings. With a stronger smoothing (see Fig. 13) the form of the peaks becomes smoother, whereas the waves themselves become more distinct.

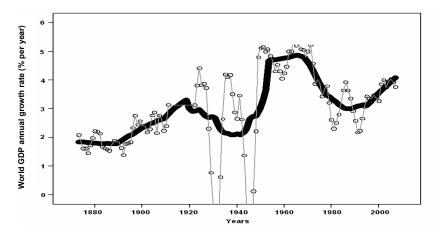


Fig. 13. World GDP annual growth rate dynamics, 5-year moving average: Maddison-based empirical estimates with fitted LOWESS line. 1870–2007, omitting World War I influence

*Note:* Maddison-based empirical estimates with fitted LOWESS line. Kernel: Triweight. % of points to fit: 20.

Hence, it looks a bit more likely that K3 Phase A lasted till the mid-1920s (having been interrupted by WWI). Incidentally, if we take the WWI influence years (1914–1921) out, we arrive at a quite reasonable K3 Phase A length – 26 years, even if we take 1929 as the end of this phase:

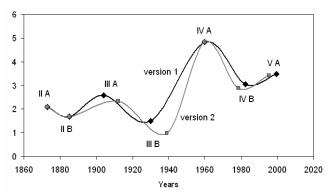
$$1929 - 1895 = 34$$
$$34 - 8 = 26$$

Note that with the first assumption (K3 Phase B started in 1914 and was interrupted by the mid-1920s boom) we would have an excessive length of K3 Phase B-32 years (that would, however, become quite normal, if we take out the mid-1920s boom years).

Yet, it seems necessary to stress that we find overall additional support for the Kondratieff pattern in the world GDP dynamics data for the 1870–1950 period. First of all, this is manifested by the fact that both Phases A of this period have relatively higher rates of world GDP growth, whereas both Phases B are characterized by relatively lower rates. Note that this holds true without taking out either the World War I, or the 1920s boom influence, and irrespective of whatever dating for the beginnings and ends of the relevant phases we choose (see Table 3 and Fig. 14).

Kondra- tieff wave	Phase	Ye	ars	Average annual World GDP growth rates (%) during re- spective phase		
number		Version 1	Version 2	Version 1	Version 2	
II	End of Phase A	1871–1875	1871–1875	2,09	2,09	
II	В	1876–1894	1876–1894	1,68	1,68	
III	A	1895–1913	1895–1929	2,57	2,34	
III	В	1914–1946	1930–1946	1,50	0,98	
IV	A	1947–1973	1947–1973	4,84	4,84	
IV	В	1974–1991	1974–1983	3,05	2,88	
V	A	1992-2007	1984-2007	3,49	3,42	

**Table 3.** Average annual World GDP growth rates (%) during phases A and B of Kondratieff waves, 1871–2007



**Fig. 14.** Average annual World GDP growth rates (%) during phases A and B of Kondratieff waves, 1871–2007

With different dates for beginnings and ends of various phases we have somehow different shapes of long waves, but the overall Kondratieff wave pattern remains intact. Note that the difference between the two versions can be partly regarded as a continuation of controversy between two approaches ('the K-wave period is approximately constant in the last centuries' *vs.* 'the period of K-waves becomes shorter and shorter').<sup>4</sup> The first approach correlates better with the results of the spectral analysis that have been presented above and the optimistic forecast, whereas the second approach correlates better with the interpretation of the current crisis with the beginning of the downswing phase of the 5<sup>th</sup> K-wave.

<sup>&</sup>lt;sup>4</sup> See, e.g., van der Zwan 1980; Bobrovnikov 2004; Tausch 2006a; Pantin and Lapkin 2006.

# Kondratieff Waves in the Pre-1870 World GDP Dynamics

There are some grounds to doubt that Kondratieff waves can be traced back in the world GDP dynamics for the pre-1870 period (though for this period they appear to be detected for the GDP dynamics of the West).

Note that for the period between 1700 and 1870 Maddison provides world GDP estimate for one year only – for 1820. What is more, for the period before 1870 Maddison does not provide annual (or even per decade) estimates for many major economies, which makes it virtually impossible for this period to reconstruct the world GDP annual (or even per decade) growth rates. However, it appears possible to reconstruct a world GDP estimate for 1850, as for this year Maddison does provide his estimates for all the major economies. Thus, it appears possible to estimate the world GDP average annual growth rates for 1820–1850 (*i.e.* the period that more or less coincides with K1 Phase B) and for 1850–1870/1875 (*i.e.* K2 Phase A), and, consequently, to make a preliminary test whether the Kondratieff wave pattern can be observed for the 1820–1870 period.

The results look as follows:

**Table 4.** Average annual World GDP growth rates (%) during phases A and B of Kondratieff waves, 1820–1894

Kondra- tieff wave number	Phase	Years		Average annual World GDP growth rates (%) during respective phase		Average an- nual World GDP growth rate predicted by Kondratieff	Observed
		Version 1	Version 2	Version 1	Version 2	wave pattern	
I	В	1820-	1820-	0.88	0.88		
		1850	1850				
II	A	1851– 1875	1851– 1870	1.26	1.05	subsequent phase	sequent phase
II	В	1876– 1894	1871– 1894	1.68	1.76	than during the	Significantly higher than during the sub- sequent phase

Thus, whatever dating of the end of K2 Phase A we choose, we observe a rather strong deviation from the K-wave pattern. Indeed, according to this pattern one would expect that in the 1850–1870/5 period (corresponding to Phase A of the 2<sup>nd</sup> Kondratieff wave) the World GDP average annual

growth rate should be higher than in the subsequent period (corresponding to Phase B of this K-wave). However, the actual situation turns out to be squarely opposite – in 1870/75–1894 the World GDP average annual growth rate was significantly higher than in 1850–1870/75.

Note, however, that the K-wave pattern still seems to be observed for this period with respect to the GDP dynamics of the West (see Table 5 and Fig. 15).<sup>5</sup>

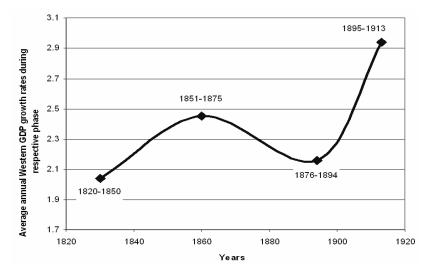
**Table 5.** Average annual World GDP growth rates (%) of the West during phases A and B of Kondratieff waves, 1820–1894

Kondra- tieff wave number	Phase	Years	Average annual World GDP growth rates (%) during respective phase	Average annual World GDP growth rate predicted by Kondratieff wave pattern	Observed
I	В	1820-	2.04	To be significantly	Significantly
		1850		lower than during the subsequent phase	lower than dur- ing the subse- quent phase
II	A	1851– 1875	2.45	To be significantly higher than during the subsequent phase	Significantly higher than dur- ing the subse- quent phase
II	В	1876– 1894	2.16	To be significantly lower than during the subsequent phase	Significantly lower than dur- ing the subse- quent phase
III	A	1895– 1913	2.94	To be significantly higher than during the previous phase	Significantly higher than dur- ing the previous phase

*Note:* Data are for 12 major West European countries (Austria, Belgium, Denmark, Finland, France, Germany, Italy, the Netherlands, Norway, Sweden, Switzerland, and the United Kingdom) and 4 'Western offshoots' (the United States, Canada, Australia, and New Zealand).

-

What is more, this pattern appears to be observed in the socio-economic dynamics of the European-centered world-system for a few centuries prior to 1820 (see, e.g., Beveridge 1921, 1922; Goldstein 1988; Jourdon 2008; Modelski 2006; Modelski and Thompson 1996; Pantin and Lapkin 2006; Thompson 2007).



**Fig. 15.** Average annual World GDP growth rates (%) of the West during phases A and B of Kondratieff waves, 1820–1913

We believe that the fact that K-wave pattern can be traced back in the GDP dynamics of the West for the pre-1870 period and that it is not found for the world GDP dynamics is not coincidental, and cannot be accounted for just on the basis of the unreliability of the world GDP estimates for this period. In fact, it is not surprising that the Western GDP growth rates were generally higher in 1851-1875 than in 1876–1894, and the world growth rates were not. The proximate explanation is very simple. The world GDP growth rates in 1851-1875 were relatively low (in comparison with 1876-1894) mostly due to the enormous economic decline observed in China in 1852-1870 due to social-demographic collapse in connection with the Taiping Rebellion and accompanying events of additional episodes of internal warfare, famines, epidemics and so on (Ilyushechkin 1967; Perkins 1969: 204; Larin 1986; Kuhn 1978; Liu 1978; Nepomnin 2005 etc.) that resulted, for example, in the human death toll as high as 118 million human lives (Huang 2002: 528). Note that in the mid-19<sup>th</sup> century China was still a major world economic player, and the Chinese decline of that time affected the world GDP dynamics in a rather significant way. According to Maddison's estimates, in 1850 the Chinese GDP was about 247 billion international dollars (1990, PPP), as compared with about 63 billion in Great Britain, or 43 billion in the USA. By 1870, according to Maddison, it declined to less than \$190 billion, which compensated up to a very high degree the acceleration of economic growth observed in the same years in the West (actually, Maddison appears to underestimate the magnitude of the Chinese economic decline in this period, so the actual influence of the Chinese 1852–1870 sociode-mographic collapse might have been even much more significant). K2 Phase A in the Western GDP dynamics started to be felt at the world level only in the very end of this phase, in 1871–1875, after the end of the collapse period in China and the beginning of the recovery growth in this country.

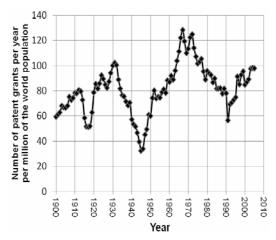
In more general terms, it seems possible to maintain that in the pre-1870 epoch the Modern World System was not sufficiently integrated, and the World System core was not sufficiently strong yet – that is why the rhythm of the Western core's development was not quite felt at the world level. Only in the subsequent era does the World System reach such a level of integration and its core acquires such strength that it appears possible to trace quite securely Kondratieff waves in the World GDP dynamics.<sup>6</sup>

# Kondratieff Waves in the World Technological Innovation Dynamics

Naturally, the connection between the K-waves and technological innovation processes deserves special attention. In order to re-test the Kondratieff – Schumpeter hypothesis about the presence of K-waves with regard to the world invention activities, we have used the World Intellectual Property Organization (WIPO) Statistics Database on the number of patents granted annually in the world per million of the world population in 1900–2008 (see Korotayev, Zinkina, and Bogevolnov 2011 for more details). For 1985–2008 WIPO publishes direct data on the total number of patent grants in the world per year (WIPO 2012a). For the 1900–1985 we calculated this figure by summing up the data for all the countries (that are provided by the WIPO in a separate dataset [WIPO 2012b]). We used as our sources of data on the world population dynamics the databases of Maddison (2010), UN Population Division (2012), and U.S. Bureau of the Census (2012).

The results of our calculations are presented in Fig. 16.

The phenomenon that K-waves can be traced in Western economic dynamics earlier than at the world level has already been noticed by Reuveny and Thompson (2008) who provide the following explanation: if one takes the position that the core driver of K-waves is intermittent radical technological growth primarily originating in the system leader's economy, one would not expect world GDP to mirror K-wave shapes as well as the patterned fluctuations that are found in the lead economy and that world GDP might correspond more closely to the lead economy's fluctuations over time as the lead economy evolves into a more predominant central motor for the world economy. Reuveny and Thompson also argue that to the extent that technology drives long-term economic growth, the main problem (certainly not the only one) in diffusing economic growth throughout the system is that the technology spreads unevenly. Most of it stays in the already affluent North and the rest fell farther behind the technological frontier. Until recently very little trickled down to the global South (Reuveny and Thompson 2001, 2004, 2008, 2009). Our findings also seem to match this interpretation.



**Fig. 16.** Dynamics of number of patent grants per year per million of the world population, 1900–2008

It is easy to see that the figure above reveals an unusually clear K-wave pattern (note that a similar pattern has been detected in the dynamics of patent applications by Plakitkin [2011] who, however, did not appreciate that he is dealing with K-wave dynamics). In general, we see rather steady increases in the number of patent grants per million during K-wave A-phases ('upswings'), and we observe its rather pronounced decreases during K-wave B-phases ('downswings'). Thus, the first period of the growth of the variable in question revealed by Fig.16 more or less coincided (with a rather slight, about 2-3 years, lag) with A-phase of the 3<sup>rd</sup> K-wave (1896–1929); it was only interrupted by the First World War when the number of patent grants per million experienced a precipitous but rather short decline, whereas after the war the value of the variable in question returned as fast to the A-phase-specific trend line. The first prolonged period of decline of the number of patent grants per million corresponds rather neatly (except for the above mentioned 2-3 year lag) to B-phase of this wave (1929-1945); the second period of steady increase in the value of the variable in question correlates almost perfectly with A-phase of the 4<sup>th</sup> K-wave (1945–1968/74), whereas the second period of decline corresponds rather well to its B-phase (1968/74–1984/1991); finally, the latest period of the growth of the number of patent grants per million correlates with A-phase of the 5<sup>th</sup> K-wave.

Note, however, that this pattern apparently goes counter the logic suggested by Kondratieff, Schumpeter and their followers who expected increases in invention activities during B-phases and decreases during A-phases. Yet, this contradiction is only apparent. Indeed, as we have mentioned above, Kondratieff maintained that 'during the recession of the long waves, an especially large

number of *important* discoveries and inventions in the technique of production and communication are made, which, however, are usually applied on a large scale only at the beginning of *the next long upswing*' (Kondratieff 1935: 111, our emphasis).

It has been suggested that it is necessary to distinguish between 'break-through' and 'improving' inventions (e.g., Akaev 2010); breakthrough inventions are those that during a B-phase of a given K-wave create foundations of a new technological system corresponding to a new K-wave. As suggested by Kondratieff, they find their large-scale application during the A-phase of this new K-wave based on this new technological system, which is accompanied by a flood of improving innovations that are essential for the diffusion of technologies produced by breakthrough inventions made during the B-phase of the preceding K-wave (*Ibid.*; Hirooka 2006).

Note that of the total number of patents a negligible proportion has been granted for breakthrough inventions, whereas the overwhelming majority of all the inventions is constituted just by 'improving' inventions. The exhaustion of the potential of the given K-wave's technological system leads to a decrease of the number of inventions that realize the potential created by the breakthroughs, which created the respective technological system. On the other hand, this very exhaustion of the previous technological system's potential for improvement creates powerful stimuli for new breakthrough inventions. However, the increase in the number of breakthrough inventions in no way compensates the dramatic decrease of the number of innovations improving the potential of the previous technological system. Hence, on the basis of this logic there are theoretical grounds to expect that during the B-phases of K-waves the total number of inventions (and patent grants) per million of population should decrease, whereas during A-phases we should observe a pronounced increase in this number (as some decrease in the number of breakthrough inventions is by far compensated by a dramatic increase in the number of improving inventions).

As we have seen, this pattern is what has been revealed by our test.

## **World System Effects and K-Wave Dynamics**

As has been already mentioned above, the adherents of the world-system approach consider K-waves as one of the most important components of the World System dynamics.

We quite agree with Thompson (2007) who maintains that K-waves may help to clarify many important points in the World System processes. However, one could also trace another kind of logic – the analysis of the World System processes can contribute a lot to the clarification of the nature of the Kondratieff waves. We believe that the driving forces of the K-waves can be adequately understood only if we take into account the dynamics, phases, and peculiarities of the World System development. That is why we have tried to analyze K-waves

on a World System scale. Such an approach can integrate different points of view on the nature of Kondratieff waves.

Actually, we can consider the following five points:

- 1. Kondratieff waves are most relevant when considered at the System scale. As those waves always manifest themselves at supra-societal scales, the World System processes turn out to be very important for the understanding of the K-wave dynamics.
- 2. The expansion and intensification of the World System economic links lead to the formation of preconditions of new upswings. Note that Kondratieff himself noticed that 'the new long cycles usually coincides with the expansion of the orbit of the world economic ties' (Kondratieff 2002: 374). We would add that the start of the new cycles implies not only expansion of those ties, but also the change of their character (we will discuss this in more details below).
- 3. The World System processes are bound to influence economic processes (including medium period business cycles [e.g., Grinin and Korotayev 2009b]), hence, they are bound to influence K-wave dynamics. However, we also observe a reverse influence of those waves on World System development (which was actually noticed by Thompson). Kondratieff himself noticed the growth in the intensity of warfare and revolutionary activities during K-wave upswings (Kondratieff 2002: 373–374). On the other hand, it is quite clear that those processes themselves influenced K-wave dynamics in a very significant way and world wars provide salient illustrations). It is quite clear that those K-wave students who pointed to an important role of military expenses (and inflation shocks produced by them) identified a significant (though in no way sole) cause of price growth (and decline) in the course of Kondratieff cycles.
- 4. As we have already mentioned above, breakthrough inventions (producing new technological systems) tend to be made during downswings, whereas their wide implementation is observed during subsequent upswings. The diffusion of those innovations throughout the World System is bound to affect significantly the course of K-waves, as the opening of new zones of economic development is capable of changing the world dynamics as a whole. Thus, in ch. 1 of our monograph on periodic economic crises (Grinin and Korotayev 2009b) we paid considerable attention to the point that the vigorous railway construction of the last decades of the 19<sup>th</sup> century produced a major vector in world economic development (see, *e.g.*, Tugan-Baranovsky 2008 [1913]; Mendelson 1959, vol. 2; Trakhtenberg 1963; Lan 1975). Large-scale investments of British capital in the railway construction in the United States, Australia, India, *etc.* contributed to stagnation within the World System hegemon (and, finally, the change of the center of this hegemony). Technological changes that start in one zone of the World System after their diffusion to other zones may produce such

consequences that could hardly be forecasted. Thus, the development of oceanic and railway transportation led to vigorous exportation of cereal crops from the USA, Russia, Canada that caused in the 1870s, 1880s, and 1890s the so-called world agrarian crisis (which affected significantly the 2<sup>nd</sup> K-wave downswing but helped several countries to escape from the Malthusian trap [see, *e.g.*, Grinin, Korotayev, and Malkov 2010]).

5. Important events that take place within the World System may lead to an earlier (or later) switch from downswing to upswing (or, naturally, from upswing to downswing) within K-wave dynamics. As is well-known, the discovery of gold in California and Australia contributed in a rather significant way to the world economic (and price) growth during the 2<sup>nd</sup> K-wave upswing, which was already noticed by Kondratieff (Kondratieff 2002: 384–385).

# Change of K-Wave Phases against the Background of the World System Core – Periphery Interaction

Core and Periphery. We contend that the change of K-wave upswing and downswing phases correlates significantly with the phases of fluctuations in the relationships between the World System Core and Periphery, as well as with World System Core changes (the growth or decline of its strength, emergence of competing centers, their movements, and so on). Below we will describe our suppositions regarding possible causes of such a correlation. However, it turns out to be necessary to study the following questions: does this correlation emerge as a result of the casual link between the two processes? Is it caused by some other processes? Is not the causation pattern here even more complex? In any case this correlation appears especially important, as in the recent years one can observe a clear change in the interaction between the Core and Periphery of the World System. In particular, the World System Periphery (in contrast with what was observed not so long ago) tends to develop more rapidly than the core (see, e.g., Korotayev et al. 2011; Khaltourina and Korotayev 2010; Korotayev, Khaltourina, Malkov et al. 2010; Malkov et al. 2010; Grinin and Korotayev 2009b, 2010). This has become especially salient during the current global economic crisis.

Thus, what is the correlation between structural changes of the World System and periodic fluctuations within the K-wave dynamics?

We suggest that during the K-wave downswings the Core tended to subjugate, integrate, and pull up the Periphery to a greater extent than it was observed during the K-wave upswings. It is during the K-wave downswings that the Core tends to expand vigorously (in various way) to the Periphery by investing resources into it and by actively modernizing it. Those efforts and resource flows made a rather important contribution in the slow-down of the Core growth rates.

In contrast, during K-wave upswings the Core's activities are concentrated within the core part of the World System; in the meantime the balance of resource movement turns out to be in favor of the Core. Such a situation leads to the acceleration of the growth rates of the Core countries (note, however, that this situation was not observed during the most recent [5<sup>th</sup> K-wave] upswing).

The resource flow from the World System Core to the Semiperiphery and Periphery may proceed in various forms (military expenditures, FDI, aid, emigration, and so on). Of course, such actions were usually undertaken by the Core countries in order to obtain certain concrete gains: to get colonies, to obtain profits, to get influence in certain countries, to open markets, to get access to raw materials and so on (though the philanthropic component tended to become more and more pronounced with the passage of time). However, it takes any long-term investments a long time to pay for themselves (and sometimes they do not – especially when they are made by politicians rather than businessmen). Often such a resource flow proceeded in the form of loans many of which were never paid back.

The resource flow to the Core could be also achieved in various forms – ranging from a direct plunder of colonies to importing very cheap commodities from them; it was also achieved through monopoly prices, unfair loans, and so on. The 2<sup>nd</sup> K-wave upswing (the late 1840s to the 1870s) was supported to a very considerable extent by the flow of gold from such peripheral areas as California and Australia. In recent years one could observe certain exportation of capitals from the Periphery and Semiperiphery to the Core, as has been observed for China, Brazil, and Russia as regards the U.S. securities; one may also note cheap Chinese exports, brain drain from India, *etc*.

Consider how this works with respect to particular K-waves and their phases.

# The First Wave: The Late 1780s / Early 1790s - 1844/1851

Phase A: the late 1780s / early 1790s – 1810/1817. By this period the main colonial conquests of the pre-industrial epoch had been already finished, the independence wars of the New World colonies began, and the main interests of the European powers were focused on internal affairs. In this period the resource flow from the Core to the Periphery was rather insignificant, whereas the one from the Periphery to the Core remained quite substantial. The Periphery and Semiperiphery (the USA, first of all) acted as suppliers of raw materials (cotton) for the development of the most advanced industrial sectors (Burstin 1993a, 1993b; Sevostyanov 1983; DiBacco, Mason, and Appy 1992; Zinn 1995).

**Phase B (downswing): 1810/1817–1844/1851:** Europe (first of all, Britain and France) engaged in rather active expansion on the Periphery – China, Algeria, Egypt, Turkey, and Latin America. British loans and investments went to Latin America and the USA (Tugan-Baranovsky 2008 [1913]; Mendelson

1959). There was a massive emigration from Europe (and especially Britain) to the West European offshoots; one could observe the active opening of Australia (e.g., Malakhovski 1971), the South and the West of the USA. In this period resources moved from Britain rather than to Britain. This partly accounts for relatively bad conditions of the working class in Britain at this time (vividly described by Engels 2009 [1845]).

# The Second Wave: 1844/1851-1890/1896

**Phase A: 1844/1851–1870/1875.** Europe again concentrated on its internal affairs (including the Crimean War, the unification of Germany and Italy and so on). The USA was tied by internal struggles, and Russia was focused on internal reforms. A free trade system is established (*e.g.*, Held *et al.* 1999). The flow of Australian and Californian gold reached Europe; one could observe a rather active catch-up of the European Semiperiphery (Grinin and Korotayev 2009b).

Phase B: 1870/1875–1890/1896. Europe actively expanded to the Periphery, actually the world was mostly divided between the Core powers that accomplish the final wave of colonial conquests (this involves some semiperipheral countries, first of all Russia conquered most of Central Asia). One could observe an active opening of agricultural lands in the American West (Burstin 1993a, 1993b; Sevostyanov 1983; DiBacco, Mason, and Appy 1992; Zinn 1995) and a very rapid development of Australia (e.g., Malakhovski 1971), as well as significant investments in the Periphery (especially in the railroad construction). Actually, during this period resources moved rather actively from Britain and some other European countries to the Periphery – for example, as loans for Latin America (e.g., Tugan-Baranovsky [2008]; Mendelson 1959).

# The Third Wave: 1890/1896-1945

**Phase A: 1890/1896–1914/1928.** Europe is concentrated on internal competition within itself (resulting finally in an outright warfare), the USA is also concentrated on its own internal affairs (with the exception of a war with Spain); the preparations for the war and competition between Germany and Britain stimulate the technological race and economic growth (*e.g.*, Grenville 1999). One could observe a significant flow of resources from the Periphery, as well as the start of the transition of the World System hegemony to the USA that, however, continued to be an importer of capital for a long time (*e.g.*, Lan 1975). Resources also flowed actively to Russia, Japan and some other semi-peripheral countries where investors could find opportunities to introduce new technologies and get high profits.

**Phase B:** 1914/1928–1939/1950. Activation of the Periphery and Semiperiphery, its struggle with the Core in various forms (India, China, Egypt, the USSR, Japan, *etc.*), the finalizing of the transition of the World System hegemony from Europe to the USA (see, *e.g.*, Modelski and Thompson 1996; Grinin and Korotayev 2009b; Lan 1976). The continuation of the Core countries control over their colonies requires more and more efforts and expenses.

# The Fourth Wave: 1939/1950-1984/1991

**Phase A: 1939/1950–1968/1974.** The Core lost direct political control over the Periphery and was concentrated on its own internal affairs (including the West European integration); as a result of this concentration and the redistribution of capitals and technologies within the World System Core one could observe the Japanese, German, Italian, Spanish economic miracles, as well as the consolidation of the Western world under the US hegemony (*e.g.*, Lan 1978); one could also observe the emergence of new centers of development, including the Eastern Block and Japan (*e.g.*, Popov 1978).

**Phase B: 1968/1974–1984/1991.** The Core was 'attacked' by the Periphery economically – first of all through a radical increase in oil and some other raw material prices. In the meantime the West invests rather actively in the Periphery (especially, through loans to the developing countries).

### The Fifth Wave: 1984/1991-2015/20 (?)

Phase A: 1984/1991–2001/2007. This phase displays certain peculiarities in comparison with previous upswings, as during this period the main economic growth was generated not by the Core, but rather by the Periphery whose strongest countries moved to the Semiperiphery and even became new centers of growth. Many Core countries (especially in Europe) were concentrated on their internal affairs. In the meantime one could observe a rather active exchange of resources between the Core and the Periphery. On the one hand, industrial production moved from the Core to the Periphery; on the other hand, one can observe a vigorous flow of cheap manufactured products from the Periphery to the Core, whereas the Western countries became financial net importers (especially, through the movement of petrodollars). The USA actively exchanged 'paper' dollars for manufactured goods from the periphery, which contributed to the explosive growth of the US public debt (see, e.g., Akaev, Korotayey, and Fomin 2012). One may also take into account the Periphery – Core labor migration. Thus, at the first glance the balance of exchange looked as if being in favor of the Core. On the other hand, one should take into account the fact that those processes were accompanied by the acceleration of the economic growth in the Periphery and its slowdown in the Core – so, actually the Periphery favored from them more than the Core. One may suppose that this was supported by a substantial transformation of national sovereignty that opened borders for the flows of foreign capitals and technologies (see Grinin 2005, 2008a, 2008b, 2008c, 2008d; Grinin and Korotayev 2009a, 2009b, 2010; see Grinin 2008e, 2008f, 2009b on the processes of decrease of sovereignty prerogatives).

\_

<sup>&</sup>lt;sup>7</sup> This somehow resembles the situation during the 3<sup>rd</sup> K-wave upswing, when the growth was generated in still semiperipheral Germany, the USA, and Russia, rather than in still hegemonic Britain.

**Phase B: 2001/2007–2015/2020.** By now we observe the weakening of the Core and the activation of new centers; one may expect a search for a new balance of power and new coalitions (see Grinin 2009a, 2010b, 2011; Grinin and Korotayev 2010 for more details).

Consider now some characteristics and causes of those processes.

**Possible causes of the expansion.** It is natural to suppose that particular strong Juglar crises and depressions typical for K-wave downswings in the Core countries stimulate the Core expansion on the Periphery. Such an expansion can be considered a result (and as a part) of counter-crisis measures undertaken by the Core countries. In addition, one may take into account the imitation competition effect – the intensification of expansion efforts by one state tend to provoke such an intensification on the part of competing states.

In what way does the expansion contribute to the additional slow-down of the economic development during the downswing?

- 1. In the course of such an expansion the energy of the Core tended to become exhausted
- 2. In addition, the Core powers could be exhausted by their struggles over their control over the World System Periphery. In any case the growth of this control involved substantial expenses (and sometimes serious destruction). In the previous periods this could additionally weaken the Periphery. On the other hand, results of mutually beneficial expansion may be felt with a substantial lag.
- 3. On the other hand, the fast development was often hindered by the insufficient congruence of the economic structures of the Core and Periphery, a huge gap in the levels of economic development that was observed in many cases.
- 4. One cannot exclude that we are dealing here with a sort of positive feedback: the worsening of the economic situation in the Core stimulated its expansion to the Periphery, whereas the growing expenses to support this expansion may have worsened the situation in the Core.
- 5. As a result of the active integration of the Periphery into the World System, the transformation of the Hinterland into Periphery, a part of the Periphery into Semiperiphery, and the formation of new centers in the Semiperiphery the World System expanded, the number of links and contact intensity within it increased explosively, *etc.*; this, however, led to a certain slowdown of the World System economic growth.
- 6. Downswings are also connected with the weakening of the old Hegemon. This weakens the structural congruence of the World System and supports the trend toward the slowdown of the economic growth rates. We are

<sup>8</sup> On the other hand, the weakening of the Core makes it possible for the Periphery to undertake counter-expansion, as was observed in the 1970s and early 1980s as regards fuel prices. Their explosive growth led to the flow of resources from the Core to the Periphery.

likely to observe such a pattern in the forthcoming years. On the other hand, it appears virtually impossible to replace the USA as the Word System Hegemon, because the USA is a multifunctional Hegemon, whereas no other power will be able to play such a role in the forthcoming decades. That is why there are grounds to expect the reconfiguration of the World System as a whole (see Grinin 2009a, 2010b; Grinin and Korotayev 2010 for more details).

Slowdowns of the world economic growth are often connected with the slowdown of the economic growth of the Hegemon.

# During upswings the resource movement balance tends to be in favor of the Core.

- 1. During the upswing, the World System Core tends to concentrate on its internal affairs (including the struggles between the Core countries), and consequently it tends to move less resources to the Periphery.
- 2. Resource accumulation, restructuring of relationships within the core, as well as the emergence of new (and especially military) technologies stimulate the escalation of hegemonic struggles within the Core.
- 3. By themselves those struggles and wars contribute to the acceleration of both inflation and economic growth (thus we are dealing here with a certain positive feedback).
- 4. An important factor of the change of the resource movement balance in favor of the Core was constituted by the fact that the previous investment started to produce returns; in particular, the long-term investments in the infrastructure started to produce results; the trade-financial links started to work, scarcely populated territories were peopled (as was observed, *e.g.*, in Australia in the first half of the 19<sup>th</sup> century), and so on.
- 5. On the other hand, new peripheral regions were involved in global trade. Those regions in order to do this often had to export their commodities with reduced prices (which often implied non-equivalent exchange see Grinin and Korotayev 2012 for more details).

Note, however, that during the 4<sup>th</sup> K-wave downswing and the 5<sup>th</sup> K-wave upswing one could observe the change of the World System trend toward the growing divergence between the Core and Periphery to the trend toward convergence. Before this switch of the global trends the gap between the Core and the Periphery tended to increase; now it tends to decrease (Korotayev *et al.* 2011; Korotayev and Khaltourina 2009; Khaltourina and Korotayev 2010; Malkov *et al.* 2010; Korotayev, Khaltourina and Bogevolnov 2010). As a result, as has been mentioned above, we could observe the decrease of the gap between the Core and the Periphery already during the 5<sup>th</sup> K-wave upswing. Note, that if the hypothesis that we have spelled out above is true, then we should expect the acceleration of the Core – Periphery convergence during the current (5<sup>th</sup>) K-wave

### References

- **Abramovitz M. 1961.** The Nature and Significance of Kuznets Cycles. *Economic Development and Cultural Change* 9(3): 225–248.
- Akaev A. A. 2010. Modern Financial and Economic Crisis in the Light of the Theory of the Economy's Innovative and Technological Development of Economy and Controlling of Innovative Process. System Monitoring of Global and Regional Development / Ed. by D. A. Khaltourina, and A. V. Korotayev, pp. 230–258. Moscow: LIBROKOM. In Russian (Акаев А. А. Современный финансово-экономический кризис в свете теории инновационно-технологического развития экономики и управления инновационным процессом. Системный мониторинг глобального и регионального развития / Ред. Д. А. Халтурина, А. В. Коротаев, с. 230–258. М.: ЛИБРОКОМ/URSS).
- **Akaev A., Korotavev A., and Fomin A. 2012.** Global Inflation Dynamics: Regularities and Forecasts. *Structure and Dynamics* 5(3): 3–18.
- Akaev A. A., Rumyantseva S. Yu., Sarygulov A. I., and Sokolov V. N. 2011. Economic Cycles and Economic Development. St. Petersburg: Technical University. In Russian (Акаев А. А., Румянцева С. Ю., Сарыгулов А. И., Соколов В. Н. Экономические циклы и экономический рост. СПб.: Изд-во Политехн. ун-та).
- Akaev A. A., and Sadovnichy V. A. 2010. About the New Methodology of Long-Term Cyclic Forecasting of World and Russian Economics Development Dynamics. Forecasting and Modeling of Crises and World Dynamics / Ed. by A. A. Akaev, A. V. Korotaev, and G. G. Malinetsky, pp. 5–69. Moscow: LKI/URSS. In Russian (Акаев А. А., Садовничий В. А. О новой методологии долгосрочного циклического прогнозирования динамики развития мировой и российской экономики. Прогноз и моделирование кризисов и мировой динамики / Ред. А. А. Акаев, А. В. Коротаев, Г. Г. Малинецкий, с. 5–69. М.: ЛКИ/URSS).
- Åkerman J. 1932. Economic Progress and Economic Crises. London: Macmillan.
- **Ayres R. U. 2006.** Did the Fifth K-Wave Begin in 1990–92? Has it been Aborted by Globalization? *Kondratieff Waves, Warfare and World Security* / Ed. by T. C. Devezas, pp. 57–71. Amsterdam: IOS Press.
- Barr K. 1979. Long Waves: A Selective Annotated Bibliography. Review 2(4): 675-718.
- **Bernstein E. M. 1940.** War and the Pattern of Business Cycles. *American Economic Review* 30: 524–535.
- Berry B. J. L. 1991. Long Wave Rhythms in Economic Development and Political Behavior. Baltimore, MD: Johns Hopkins University Press.
- Beveridge W. H. 1921. Weather and Harvest Cycles. The Economic Journal 31: 429–449.
- **Beveridge W. H. 1922.** Wheat Prices and Rainfall in Western Europe. *Journal of the Royal Statistical Society* 85(3): 412–475.
- **Bieshaar H., and Kleinknecht A. 1984**. Kondratieff Long Waves in Aggregate Output? An Econometric Test. *Konjunkturpolitik* 30(5): 279–303.
- **Bobrovnikov A. V. 2004.** *Macro-cycles in the Economy of Latin America's Countries.* Moscow: Institution of Latin America, RAS. *In Russian* (Бобровников А. В. *Макро-циклы в экономике стран Латинской Америки*. М.: Институт Латинской Америки РАН).
- BP 2010. British Petroleum Statistical Review of World Energy. London, 1971–2008.

- Bunyatyan M. A. 1915. Economic Crises. The Experience of Mythology and Theory of Cyclical Economic Crises and Conjunctures' Theories. Moscow: Mysl. In Russian (Бунятян М. А. Экономические кризисы. Опыт морфологии и теории периодических экономических кризисов и теории конъюнктуры. М.: Мысль).
- **Burstin D. 1993a.** *The Americans. The Colonial Experience.* Moscow: Progress-Litera. *In Russian* (Бурстин Д. *Американцы. Колониальный опыт.* М.: Прогресс-Литера).
- **Burstin D. 1993b.** *The Americans. The National Experience.* Moscow: Progress-Litera. *In Russian* (Бурстин Д. *Американцы. Национальный опыт.* М.: Прогресс-Литера).
- Chase-Dunn Ch., and Grimes P. 1995. World-Systems Analysis. *Annual Review of Sociology* 21: 387–417.
- Cleary M. N., and Hobbs G. D. 1983. The Fifty Year Cycle: A Look at the Empirical Evidence. *Long Waves in the World Economy* / Ed. by Chr. Freeman, pp. 164–182. London: Butterworth.
- Conference Board. 2011. The Conference Board Total Economy Database, January 2011. URL: http://www.conference-board.org/data/economydatabase/.
- **Dator J. 2006.** Alternative Futures for K-Waves. *Kondratieff Waves, Warfare and World Security* / Ed. by T. C. Devezas, pp. 311–317. Amsterdam: IOS Press.
- **Devezas T., and Corredine J. 2001.** The Biological Determinants of Long-wave Behaviour in Socioeconomic Growth and Development. *Technological Forecasting and Social Change* 68: 1–57.
- **Devezas T., and Corredine J. 2002.** The Nonlinear Dynamics of Technoeconomic Systems. An Informational Interpretation. *Technological Forecasting and Social Change* 69: 317–357.
- **Devezas T. C., Linstone H. A., and Santos H. J. S. 2005.** The Growth Dynamics of the Internet and the Long Wave Theory. *Technological Forecasting & Social Change* 72: 913–935.
- **Devezas T., and Modelski G. 2003.** Power Law Behavior and World System Evolution: A Millennial Learning Process. *Technological Forecasting and Social Change* 70: 819–859.
- **DiBacco Th. V., Mason L. C., and Appy Ch. G. 1992.** *History of the United States.* Vol. 2. *Civil War to the Present.* Boston, MA: Houghton Mifflin Company.
- Dickson D. 1983. Technology and Cycles of Boom and Bust. Science 219(4587): 933–936.
- **Diebolt C., and Doliger C. 2006.** Economic Cycles under Test: A Spectral Analysis. *Kondratieff Waves, Warfare and World Security* / Ed. by T. C. Devezas, pp. 39–47. Amsterdam: IOS Press.
- **Duijn J. J. van. 1979.** The Long Wave in Economic Life. *De Economist* 125(4): 544–576.
- Duijn J. J. van. 1981. Fluctuations in Innovations over Time. Futures 13(4): 264–275.
- Duijn J. J. van. 1983. The Long Wave in Economic Life. Boston, MA: Allen and Unwin.
- **Dupriez L. H. 1947.** *Des mouvements economiques generaux.* Vol. 2. Pt. 3. Louvain: Institut de recherches economiques et sociales de l'universite de Louvain.
- Eklund K. 1980. Long Waves in the Development of Capitalism? Kyklos 33(3): 383–419.
- Engels F. 2009 [1845]. The Condition of the Working Class in England. Oxford: Oxford University Press.

- Ewijk C. van. 1982. A Spectral Analysis of the Kondratieff Cycle. *Kyklos* 35(3): 468–499.
- **Forrester J. W. 1978.** *Innovation and the Economic Long Wave.* MIT System Dynamics Group working paper. Cambridge, MA: MIT.
- **Forrester J. W. 1981.** *The Kondratieff Cycle and Changing Economic Conditions.* MIT System Dynamics Group working paper. Cambridge, MA: MIT.
- **Forrester J. W. 1985.** Economic Conditions Ahead: Understanding the Kondratieff Wave. *Futurist* 19(3): 16–20.
- Freeman C. 1987. Technical Innovation, Diffusion, and Long Cycles of Economic Development. *The Long-Wave Debate* / Ed. by T. Vasko, pp. 295–309. Berlin: Springer.
- **Garvy G. 1943.** Kondratieff's Theory of Long Cycles. *Review of Economic Statistics* 25(4): 203–220.
- **Gelderen J. van [J. Fedder pseudo]. 1913.** Springvloed: Beschouwingen over industriele ontwikkeling en prijsbeweging (Spring Tides of Industrial Development and Price Movements). *De nieuwe tijd* 18.
- Glazyev S. Yu. 1993. The Theory of Long-Term Technical Economic Development. Moscow: VlaDar. In Russian (Глазьев С. Ю. Теория долгосрочного технико-экономического развития. М.: ВлаДар).
- **Glismann H. H., Rodemer H., and Wolter W. 1983.** Long Waves in Economic Development: Causes and Empirical Evidence. *Long Waves in the World Economy* / Ed. by Ch. Freeman, pp. 135–163. London: Butterworth.
- **Goldstein J. 1988.** Long Cycles: Prosperity and War in the Modern Age. New Haven, CT: Yale University Press.
- Gordon D. M. 1978. Up and Down the Long Roller Coaster. U.S. Capitalism in Crisis / Ed. by B. Steinberg, pp. 22–34. New York: Economics Education Project of the Union for Radical Political Economics
- **Grinin L. E. 2005.** Globalization and National Sovereignty. *Istoria i sovremennost* 1: 6–31. *In Russian* (Гринин Л. Е. Глобализация и национальный суверенитет. *История и современность* 1: 6–31).
- **Grinin L. E. 2008a.** Globalization and the Process of National Sovereignty's Transformation. *Vek globalizatsii* 1: 86–97. *In Russian* (Гринин Л. Е. Глобализация и процессы трансформации национального суверенитета. *Век глобализации* 1: 86–97).
- **Grinin L. E. 2008b.** National Sovereignty and the Process of Globalization (Preliminary Notes). *Polis* 1: 123–133. *In Russian* (Гринин Л. Е. Национальный суверенитет и процессы глобализации (вводные замечания). *Полис* 1: 123–133).
- Grinin L. E. 2008c. Globalization and the Models of Sovereignty's Transformation in Western and Non-Western Countries. *The Man and the Nature: The Challenge and the Answer*/ Ed. by. E. S. Kulpin, pp. 56–88. Moscow: IATs-Energia. *In Russian* (Гринин Л. Е. Глобализация и модели трансформации суверенности в западных и незападных странах. *Человек и природа: Вызов и ответ* / Ред. Э. С. Кульпин, с. 56–88. М.: ИАЦ-Энергия).
- **Grinin L. E. 2008d.** National Sovereignty in the Globalization's Era. Sovereignty. *Transformation of Notions and Practices /* Ed. by M. V. Ilyin, and I. V. Kudryashova, pp. 104–

- 128. Moscow: Moscow State Institute of International Relations University. *In Russian* (Гринин Л. Е. Национальный суверенитет в век глобализации. *Суверенитет. Трансформация понятий и практик* / Ред. М. В. Ильин, И. В. Кудряшова, с. 104–128. М.: МГИМО-Университет).
- **Grinin L. E. 2008e.** Globalization and Sovereignty: Why do States Abandon Their Sovereign Prerogatives? *Age of Globalization* 1: 22–32.
- **Grinin L. E. 2008f.** Transformation of Sovereignty and Globalization. *Hierarchy and Power in the History of Civilisations: Political Aspects of Modernity* / Ed. by L. Grinin, D. Beliaev, and A. Korotayev, pp. 191–224. Moscow: LIBROCOM/ URSS.
- **Grinin L. E. 2009a.** Will the Global Crisis Lead to Global Changes? *Vek globalizatsii* 2: 117–140. (Гринин Л. Е. Приведет ли глобальный кризис к глобальным изменением? *Век глобализации* 2: 117–140).
- **Grinin L. E. 2009b.** Globalization and the Transformation of National Sovereignty. *Systemic Development: Local Solutions in a Global Environment* / Ed. by J. Sheffield, pp. 47–53. Goodyear: ISCE Publishing.
- Grinin L. E. 2010a. The Verbal Model of Correlation between Long Kondratieff Waves and Medium-Term Juglar Cycles. *History and Mathematics: Analysis and Modeling of Global Economy* / Ed. by A. V. Korotayev, S. Yu. Malkov, and L. E. Grinin, pp. 44–111. Moscow: LIBROCOM/URSS. *In Russian* (Гринин Л. Е. Вербальная модель соотношения длинных кондратьевских волн и среднесрочных жюгляровских циклов. *История и математика: Анализ и моделирование глобальной динамики* / Ред. А. В. Коротаев, С. Ю. Малков, Л. Е. Гринин, с. 44–111. М.: ЛИБРОКОМ/URSS).
- **Grinin L. E. 2010b.** Which Global Transformations would the Global Crisis Lead To? *Age of Globalization* 2: 31–52.
- **Grinin L. E. 2011.** The Evolution of Statehood. From Early State to Global Society. Saarbrücken: Lambert Academic Publishing.
- Grinin L. E., and Korotayev A. V. 2009a. Social Macroevolution. Genesis and Transformations of the World-System. Moscow: LIBROCOM. In Russian (Гринин Л. Е., Коротаев А. В. Социальная макроэволюция: Генезис и трансформации Мир-Системы. М.: ЛИБРОКОМ).
- Grinin L. E., and Korotayev A. V. 2009b. Global Crisis in Retrospect: A Brief History of Rises and Crises; From Lycurgus to Alan Greenspan. Moscow: LIBROCOM. In Russian (Гринин Л. Е., Коротаев А. В. Глобальный кризис в ретроспективе. Краткая история подъемов и кризисов: от Ликурга до Алана Гринспена. М.: ЛИБРОКОМ/URSS).
- Grinin L. E., and Korotayev A. V. 2010. Will the Global Crisis Lead to Global Transformations? Part 2. The Coming Epoch of New Coalitions. *Journal of Globalization Studies* 1(2): 166–183.
- Grinin L. E., and Korotayev A. V. 2012. Cycles, Crises, Traps of the Modern World System. The Study of Kondratieff, Juglar and Secular Cycles, Global Crises, Malthusian and Post-Malthusian Traps. Moscow: LKI/URSS. In Russian (Гринин Л. Е., Коротаев А. В. Циклы, кризисы, ловушки современной Мир-Системы. Исследо-

- вание кондратьевских, жюгляровских и вековых циклов, глобальных кризисов, мальтузианских и постмальтузианских ловушек. М.: ЛКИ/URSS).
- Grinin L. E., Korotayev A. V., and Tsirel S. V. 2011. Cycles of the Modern World-System's Development. Moscow: LIBROCOM. In Russian (Гринин Л. Е., Коротаев А. В., Цирель С. В. Циклы развития современной Мир-Системы. М.: ЛИБРОКОМ/URSS).
- **Held D., McGrew A., Goldblatt D., and Perraton J. 1999.** *Global Transformations. Politics, Economics and Culture.* Stanford, CA: Stanford University Press.
- **Hirooka M. 2006.** *Innovation Dynamism and Economic Growth. A Nonlinear Perspective.* Cheltenham Northampton, MA: Edward Elgar.
- **Huang P. C. C. 2002.** Development or Involution in Eighteenth-Century Britain and China? *The Journal of Asian Studies* 61: 501–538.
- **Ilyushechkin V. P. 1967.** *The Taipings' Peasant War.* Moscow: Nauka. *In Russian* (Илюшечкин В. П. *Крестьянская война тайпинов.* М.: Наука).
- **Jourdon Ph. 2008.** La monnaie unique europeenne et son lien au developpement economique et social coordonne: une analyse cliometrique. Thèse. Montpellier: Universite Montpellier I.
- Khaltourina D. A., and Korotayev A. V. 2010. System Monitoring of Global and Regional Development. System Monitoring: Global and Regional Development / Ed. by D. A. Khalturina, and A. V. Korotayev, pp. 11–118. Moscow: LIBROCOM/URSS. In Russian (Халтурина Д. А., Коротаев А. В. Системный мониторинг глобального и регионального развития. Системный мониторинг: Глобальное и региональное развития / Ред. Д. А. Халтурина, А. В. Коротаев, с. 11–188. М.: ЛИБРОКОМ/ URSS)
- **Kitchin J. 1923.** Cycles and Trends in Economic Factors. *Review of Economic Statistics* 5: 10–16
- Kleinknecht A., and van der Panne G. 2006. Who Was Right? Kuznets in 1930 or Schumpeter in 1939? *Kondratieff Waves, Warfare and World Security* / Ed. by T. C. Devezas, pp. 118–127. Amsterdam: IOS Press.
- Kondratieff N. D. 1922. World Economy and its Conjuncture during and after the War. Vologda: Regional Branch of the State Publishing House. In Russian (Кондратьев Н. Д. Мировое хозяйство и его конъюнктура во время и после войны. Вологда: Областное отделение Государственного издательства).
- **Kondratieff N. D. 1925.** The Major Cycles of the Conjuncture. *Voprosy Konyuktury* 1(1): 28–79. *In Russian* (Кондратьев Н. Д. Большие циклы конъюнктуры. *Вопросы конъюнктуры* 1(1): 28–79).
- **Kondratieff N. D. 1926.** Die langen Wellen der Konjunktur. *Archiv für Sozialwissenschaft und Sozialpolitik* 56(3): 573–609.
- Kondratieff N. D. 1928. The Major Cycles of the Conjuncture. Presentations and their discussion in the Institute of Economics. Moscow: Institute of Economics. In Russian (Кондратьев Н. Д. Большие циклы конъюнктуру. Доклады и их обсуждение в Институт экономики).
- **Kondratieff N. D. 1935.** The Long Waves in Economic Life. *The Review of Economic Statistics* 17(6): 105–115.
- Kondratieff N. D. 1984. The Long Wave Cycle. New York: Richardson & Snyder.

- Kondratieff N. D. 2002 [1926]. The Major Cycles of the Conjuncture and the Theory of Forecast. Moscow: Economika. In Russian (Кондратьев Н. Д. Большие циклы коньюнктуры и теория предвидения. М.: Экономика).
- Korotayev A., and Khaltourina D. 2006. Introduction to Social Macrodynamics: Secular Cycles and Millennial Trends in Africa. Moscow: KomKniga/URSS.
- Korotayev A. V., and Khaltourina D. A. 2009. Modern Tendencies of World Development. Moscow: LIBROCOM/URSS. In Russian (Коротаев А. В., Халтурина Д. А. Современные тенденции мирового развития. М.: Либроком/URSS).
- Korotayev A. V., Khaltourina D. A., and Bogevolnov Yu. V. 2010. The Laws of History. Secular Cycles and Millennium Trends. Demography. Economy, Wars. 3<sup>rd</sup> ed. Moscow: LKI/URSS. In Russian (Коротаев А. В., Халтурина Д. А., Божевольнов Ю. В. Законы истории. Вековые циклы и тысячелетние тренды. Демография. Экономика. Войны. 3-е изд. М.: ЛКИ/ URSS).
- Korotayev A. V., Khaltourina D. A., Malkov A. S., Bogevolnov Yu. V., Kobzeva S. V., and Zinkina Yu. V. 2010. The Law of History: Mathematical Modeling and Forecasting of World and Regional Development. Moscow: LKI/URSS. In Russian (Коротаев А. В., Халтурина Д. А., Малков А. С., Божевольнов Ю. В., Кобзева С. В., Зинькина Ю. В. Законы истории. Математическое моделирование и прогнозирование мирового и регионального развития. 3-е изд., испр. и доп. М.: ЛКИ/URSS).
- Korotayev A., Malkov A., and Khaltourina D. 2006. Introduction to Social Macrodynamics: Secular Cycles and Millennial Trends. Moscow: KomKniga/URSS.
- Korotayev A. V., and Tsirel S. V. 2010a. Kondratieff Waves in the World Economic Dynamics. System Monitoring: Global and Regional Development / Ed. by D. A. Khaltourina, A. V. Korotayev, pp. 189–229. Moscow: LIBROCOM/URSS. In Russian (Коротаев А. В., Цирель С. В. Кондратьевские волны в мировой экономической динамике. Системный мониторинг: Глобальное и региональное развитие / Ред. Д. А. Халтурина, А. В. Коротаев, с. 189–229. М.: ЛИБРОКОМ/URSS)
- Korotayev A. V., and Tsirel S. V. 2010b. Kondratieff Waves in the World Economic Dynamics. *Prognosis and Modeling of Crises and World Dynamics* / Ed. by A. A. Akaev, A. V. Korotayev, G. G. Malinetskh, pp. 5–69. Moscow: LKI/URSS. *In Russian* (Коротаев А. В., Цирель С. В. Кондратьевские волны в мирсистемной экономической динамике. *Прогноз и моделирование кризисов и мировой динамики* / Ред. А. А. Акаев, А. В. Коротаев, Г. Г. Малинецкий, с. 5–69. М.: ЛКИ/URSS).
- **Korotayev A., and Tsirel S. 2010c.** A Spectral Analysis of World GDP Dynamics: Kondratieff Waves, Kuznets Swings, Juglar and Kitchin Cycles in Global Economic Development, and the 2008–2009 Economic Crisis. *Structure and Dynamics* 4(1): 3–57. URL: http://www.escholarship.org/uc/item/9jv108xp.
- Korotayev A., Zinkina J., and Bogevolnov J. 2011. Kondratieff Waves in Global Invention Activity (1900–2008). *Technological Forecasting and Social Change* 78: 1280–1284.
- **Korotayev A., Zinkina J., Bogevolnov J., and Malkov A. 2011.** Global Unconditional Convergence among Larger Economies after 1998? *Journal of Globalization Studies* 2(2): 25–62.
- **Kuczynski Th. 1978.** Spectral Analysis and Cluster Analysis as Mathematical Methods for the Periodization of Historical Processes... Kondratieff Cycles Appearance or

- Reality? *Proceedings of the Seventh International Economic History Congress*. Vol. 2, pp. 79–86. Edinburgh: International Economic History Congress.
- **Kuczynski Th. 1982.** Leads and Lags in an Escalation Model of Capitalist Development: Kondratieff Cycles Reconsidered. *Proceedings of the Eighth International Economic History Congress.* Vol. 3. Budapest: International Economic History Congress.
- **Kuhn P. A. 1978.** The Taiping Rebellion. *The Cambridge History of China.* 10(1): *Late Ch'ing,* 1800 1911 / Ed. by D. Twitchett and J. K. Fairbank, pp. 264–317. Cambridge: Cambridge University Press.
- **Kuznets S. 1930.** Secular Movements in Production and Prices. Their Nature and their Bearing upon Cyclical Fluctuations. Boston, MA: Houghton Mifflin.
- **Kuznets S. 1958.** Long Swings in the Growth of Population and in Related Economic Variables. *Proceeding of the American Philosophical Society* 102(1): 25–52.
- Lan V. I. 1975. The USA: From the Spanish-American War to World War I. Moscow: Nauka. In Russian (Лан В. И. США: от испано-американской до Первой мировой войны. М.: Наука).
- Lan V. I. 1976. The USA: From World War I to World War II. Moscow: Nauka. In Russian (Лан В. И. США: от Первой мировой до Второй мировой войны. М.: Наука).
- **Lan V. I. 1978.** The USA in the War and Post-War Period. Moscow: Nauka. In Russian (Лан В. И. США в военные и послевоенные годы. М.: Наука).
- **Larin V. L. 1986.** Rebellion of Peoples of Southwestern China in the 1850s 1870s. Moscow: Nauka. *In Russian* (Ларин В. Л. Повстанческая борьба народов Юго-Западного Китая в 50–70-х годах XIX века. М.: Наука).
- **Linstone H. A. 2006.** The Information and Molecular Ages: Will K-Waves Persist? *Kondratieff Waves, Warfare and World Security* / Ed. by T. C. Devezas, pp. 260–269. Amsterdam: IOS Press.
- **Liu Kwang-Ching. 1978.** The Ch'ing Restoration. *The Cambridge History of China*. Vol. 10. *Late Ch'ing*, 1800 –1911. Part 1 / Ed. by D. Twitchett, and J. K. Fairbank, pp. 409–490. Cambridge: Cambridge University Press.
- **Lynch Z. 2004.** Neurotechnology and Society 2010–2060. *Annals of the New York Academy of Sciences* 1031: 229–233.
- Maddison A. 1995. Monitoring the World Economy, 1820–1992. Paris: OECD.
- Maddison A. 2001. Monitoring the World Economy: A Millennial Perspective. Paris: OECD.
- Maddison A. 2003. The World Economy: Historical Statistics. Paris: OECD.
- **Maddison A. 2009.** World Population, GDP and Per Capita GDP, A.D. 1–2003. URL: www.ggdc.net/maddison.
- **Maddison A. 2010.** World Population, GDP and Per Capita GDP, A.D. 1–2008. URL: www.ggdc.net/maddison.
- Maevski V. I. 1997. Introduction to Evolutionary Macroeconomics. Moscow: Yaponiya segodnya. In Russian (Маевский В. И. Введение в эволюционную макроэкономику. М.: Япония сегодня).
- **Malakhovski K. V. 1971.** *History of the Commonwealth of Australia.* Moscow: Nauka. *In Russian* (Малаховский К. В. *История Австралийского союза.* М.: Наука).

- Malkov A. S., Bogevolnov Yu. V., Khaltourina D. A., and Korotayev A. V. 2010. System Analysis of World Dynamics: Interaction between the Center and the Periphery of the World System. *Prognosis and Modeling of Crises and World Dynamics* / Ed. by A. A. Akaev, A. V. Korotayev, G. G. Malinetsky, pp. 234–248. Moscow: LKI/URSS. *In Russian* (Малков А. С., Божевольнов Ю. В., Халтурина Д. А., Коротаев А. В. К системному анализу мировой динамики: взаимодействие центра и периферии Мир-Системы. *Прогноз и моделирование кризисов и мировой динамики* / Ред. А А. Акаев, А. В. Коротаев, Г. Г. Малинецкий, с. 234–248. М.: ЛКИ/URSS).
- Mandel E. 1975. Late Capitalism. London: New Left Books.
- Mandel E. 1980. Long Waves of Capitalist Development. Cambridge: Cambridge University Press.
- Marchetti C. 1980. Society as a Learning System: Discovery, Invention, and Innovations Cycles Revisited. *Technological Forecast and Social Change* 18: 257–282.
- Marchetti C. 1986. Fifty Years Pulsation in Human Affairs. Futures 17(3): 376–388.
- Marchetti C. 1988. Infrastructures for Movement: Past and Future. *Infrastructures for Movement: Past and Future, in Cities and Their Vital Systems* / Ed. by J. H. Ausubel, and R. Herman, pp. 146–174. Washington, D.C.: National Academy Press.
- **Mendelson L. A. 1959.** *Theory and History of Economic Crises and Cycles.* Vols 1–2. Moscow: Social and Economic Literature Publishing House. *In Russian* (Мендельсон Л. А. *Теория и история экономических кризисов и циклов.* Т. 1–2. М.: Изд-во соц.-экон. лит-ры).
- **Mensch G. 1979.** Stalemate in Technology Innovations Overcome the Depression. New York: Ballinger.
- Menshikov S. M., and Klimenko L. A. 1989. Long Waves in Economy. When a Society Renews its Skin. Moscow: Mezhdunarodnye otnoshenya. In Russian (Меньшиков С. М., Клименко Л. А. Длинные волны в экономике. Когда общество меняет кожу. М.: Международные отношения).
- Metz R. 1992. Re-Examination of Long Waves in Aggregate Production Series. *New Findings in Long Wave Research* / Ed. by A. Kleinknecht, E. Mandel, and I. Wallerstein, pp. 80–119. New York: St. Martin's.
- Metz R. 1998. Langfristige Wachstumsschwankungen Trends, Zyklen, Strukturbrüche oder Zufall? *Kondratieffs Zyklen der Wirtschaft. An der Schwelle neuer Vollbeschäftigung?* / Ed. by H. Thomas, and L. A. Nefiodow, S. 283–307. Herford: BusseSeewald.
- Metz R. 2006. Empirical Evidence and Causation of Kondratieff Cycles. Kondratieff Waves, Warfare and World Security / Ed. by T. C. Devezas, pp. 91–99. Amsterdam: IOS Press.
- **Modelski G. 2001.** What Causes K-waves? *Technological Forecasting and Social Change* 68: 75–80.
- Modelski G. 2006. Global Political Evolution, Long Cycles, and K-Waves. Kondratieff Waves, Warfare and World Security / Ed. by T. C. Devezas, pp. 293–302. Amsterdam: IOS Press.
- Modelski G., and Thompson W. R. 1996. Leading Sectors and World Politics: The Coevolution of Global Politics and Economics. Columbia, SC: University of South Carolina Press.

- **Nefedov S. A. 2004.** A Model of Demographic Cycles in Traditional Societies: The Case of Ancient China. *Social Evolution and History* 3(1): 69–80.
- **Nepomnin O. E. 2005.** *History of China: The Qing Era. The 17<sup>th</sup> the Early 20<sup>th</sup> Century.* Moscow: Vostochnaya literatura. *In Russian* (Непомнин О. Е. История Китая: Эпоха Цин. XVII начало XX века. М.: Вост. лит-ра).
- Pantin V. I., and Lapkin V. V. 2006. Philosophy of Historical Prognosis: Rhythm of History and Prospects of World Development in the First Half of the 21<sup>st</sup> Century. Dubna: Feniks+. In Russian (Пантин В. И., Лапкин В. В. Философия исторического прогнозирования: ритмы истории и перспективы мирового развития в первой половине XXI века. Дубна: Феникс+.
- Papenhausen Ch. 2008. Causal Mechanisms of Long Waves. Futures 40: 788–794.
- Perez C. 2011. Technological Revolutions and Financial Capital. Dynamics of Bubbles and Periods of Prosperity. Moscow: Delo. In Russian (Перес К. 2011. Технологические революции и финансовый капитал. Динамика пузырей и периодов процветания. М.: Дело).
- Perkins D. H. 1969. Agricultural Development in China 1368–1968. Chicago, IL: Aldine.
- Plakitkin Yu. A. 2011. Study of Patent Applications' Dynamics as an Instrument for Analysis of Innovative Development of Energetics. *Projects and Risks of the Future: Concepts, Models, Instruments, Prognosis* / Ed. by A. A. Akaev, A. V. Korotayev, G. G. Malinetsky and S. Yu. Malkov, pp. 323–336. Moscow: Krasand. *In Russian* (Плакиткин Ю. А. Исследование динамики патентных заявок как инструмент анализа инновационного развития энергетики. *Проекты и риски будущего: Концепции, модели, инструменты, прогнозы* / Ред. А. А. Акаев, А. В. Коротаев, Г. Г. Малинецкий, С. Ю. Малков, с 323–336. М.: Красанд).
- **Popov V. A. 1978.** Some Stabilization of Conservative Government and Growth of Economic Expansion (July 1960–1970). *History of Japan (1945–1975)* / Ed. by V. A. Popov, pp. 249–1970). Moscow: Nauka. *In Russian* (Попов В. А. Некоторая стабилизация консервативного правления и нарастание экономической экспансии (июль 1960–1970 г.). *История Японии (1945–1975)* / Ред. В. А. Попов, с. 249–307. М.: Наука).
- Reuveny R., and Thompson W. R. 2001. Leading Sectors, Lead Economies, and Their Impact on Economic Growth. *Review of International Political Economy* 8: 689–719.
- Reuveny R., and Thompson W. R. 2004. *Growth, Trade and Systemic Leadership.* Ann Arbor, MI: University of Michigan Press.
- **Reuveny R., and Thompson W. R. 2008.** Uneven Economic Growth and the World Economy's North-South Stratification. *International Studies Quarterly* 52: 579–605.
- Reuveny R., and Thompson W. R. 2009. Limits to Globalization and North-South Divergence. London: Routledge.
- **Rostow W. W. 1975.** Kondratieff, Schumpeter and Kuznets: Trend Periods Revisited. *Journal of Economic History* 25(4): 719–753.
- Rostow W. W. 1978. The World Economy: History and Prospect. Austin, TX: University of Texas Press.
- **Sevostyanov G. N. (Ed.) 1983.** *History of the USA.* Vol. 1. *1607–1877.* Moscow: Nauka. *In Russian* (Севостьянов Г. Н. (Ред.) *История США.* Т. 1. *1607–1877.* М.: Наука).
- Schumpeter J. A. 1939. Business Cycles. New York: McGraw-Hill.

- Scheglov S. I. 2009. Kondratieff Cycles in the 20<sup>th</sup> Century, Or How Economic Prognoses Come True. URL: http://schegloff.livejournal.com/242360.html#cutid1. *In Russian* (Щеглов С. И. Циклы Кондратьева в 20 веке, или Как сбываются экономические прогнозы).
- Senge P. M. 1982. The Economic Long Wave: A Survey of Evidence. MIT System Dynamics Group working paper. Cambridge, MA: MIT.
- Silberling N. J. 1943. The Dynamics of Business: An Analysis of Trends, Cycles, and Time Relationships in American Economic Activity since 1700 and Their Bearing upon Governmental and Business Policy. New York, NY: McGraw-Hill.
- **Tausch A. 2006a.** From the 'Washington' towards a 'Vienna Consensus'? A Quantitative Analysis on Globalization, Development and Global Governance. Buenos Aires: Centro Argentino de Estudios Internacionales.
- **Tausch A. 2006b.** Global Terrorism and World Political Cycles. *History and Mathematics: Analyzing and Modeling Global Development* / Ed. by L. Grinin, V. C. de Munck, and A. Korotayev, pp. 99–126. Moscow: KomKniga/URSS.
- **Thompson W. R. 1990.** Long Waves, Technological Innovation, and Relative Decline. *International Organization* 44(2): 201–233.
- **Thompson W. R. 2007.** The Kondratieff Wave as Global Social Process. *World System History, Encyclopedia of Life Support Systems, UNESCO /* Ed. by G. Modelski, and R. A. Denemark. Oxford: EOLSS Publishers. URL: http://www.eolss.net.
- **Trakhtenberg I. A. 1963 [1939].** *Monetary Crisis (1821–1938).* Moscow: The USSR Academy of Sciences. *In Russian* (Трахтенберг И. А. *Денежные кризисы (1821–1938 гг.).* М.: Изд-во АН СССР).
- **Tugan-Baranovsky M. I. 2008 [1913].** *Cyclic Industrial Crises.* Moscow: Directmedia Publishing. *In Russian* (Туган-Барановский М. И. *Периодические промышленные кризисы.* М.: Директмедиа Паблишинг).
- **Turchin P. 2003.** Historical Dynamics: Why States Rise and Fall. Princeton, NJ: Princeton University Press.
- **Turchin P. 2005a.** Dynamical Feedbacks between Population Growth and Sociopolitical Instability in Agrarian States. *Structure and Dynamics* 1.
- Turchin P. 2005b. War and Peace and War: Life Cycles of Imperial Nations. New York: Pi Press
- **Turchin P., and Korotayev A. 2006.** Population Density and Warfare: A Reconsideration. *Social Evolution and History* 5(2): 121–158.
- Turchin P., and Nefedov S. 2009. Secular Cycles. Princeton, NJ: Princeton University Press
- Tylecote A. 1992. The Long Wave in the World Economy. London: Routledge.
- **United Nations. 2012.** *Population Division Database*. URL: http://www.un.org/esa/population.
- **U.S. Bureau of the Census. 2012.** *World Population Information*. URL: http://www.census.gov/ipc/www/idb/worldpopinfo.php.
- Wallerstein I. 1984. Economic Cycles and Socialist Policies. Futures 16(6): 579-585.
- Wolff S. de. 1924. Prosperitats- und Depressionsperioden. *Der Lebendige Marxismus /* Ed. by O. Jenssen, S. 13–43. Jena: Thuringer Verlagsanstalt.

World Bank. 2012. World Development Indicators Online. Washington, D.C.: World  $Bank.\ URL: http://data.worldbank.org/indicator.$ 

WIPO = World Intellectual Property Organization. 2012a. Statistics on Patents. Total Number of Patent Grants by Resident and Non-Resident (1985-2008). URL: http://www.wipo.int/export/sites/www/ipstats/en/statistics/patents/xls/wipo\_pat\_gra nt total from 1985.xls.

WIPO = World Intellectual Property Organization. 2012b. Statistics on Patents. Patent Grants by Patent Office by Resident and Non-resident. URL: http://www. wipo.int/export/sites/www/ipstats/en/statistics/patents/xls/wipo\_pat\_grant\_from\_188 3 table.xls.

Yakovets Yu. V. 2001. N. D. Kondratieff Heritage: View from the 21st Century. Moscow: MFK. In Russian (Яковец Ю. В. Наследие Н. Д. Кондратьева: взгляд из ХХІ века. М.: МФК).

Zinn H. 1995. A People's History of the United States. 1492 – Present. New York: Harper Perennial.

Zwan A. van der. 1980. On the Assessment of the Kondratieff Cycle and Related Issues. Prospects of Economic Growth / Ed. by S. K. Kuipers, and G. J. Lanjouw, pp. 183-222. Amsterdam: North-Holland.

**Appendix** 

# **Supplementary Figures**

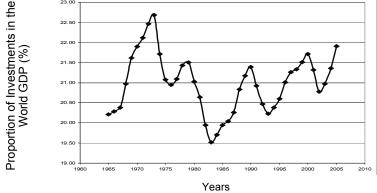


Fig. S1. Dynamics of Proportion of Investments in the World GDP (%), 1965-2005

Source: World Bank 2012.10

10 Dynamics of this variable has been calculated by Justislav Bogevolnov (Moscow State University, Department of Global Studies) with the World Bank database by dividing the world gross fixed capital formation indicator (in constant international 2000 dollars) for a given year by the

world GDP (in constant international 2000 dollars) for the same year.

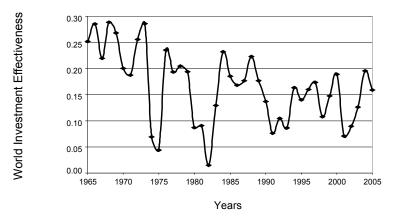


Fig. S2. Dynamics of the World Investment Effectiveness, 1965–2005

Source: World Bank  $2009a.^{11}$  Note: This variable indicates how many dollars of the world GDP growth are achieved with one dollar of investments.

 $<sup>^{\</sup>rm 11}$  Dynamics of this variable has been calculated by Justislav Bogevolnov.